ACTIVE PLANNING WORKBOOK

Meeting the Emergency & Disaster Needs of People with Disabilities

"How To" Workbook



Susan Wolf-Fordham, J.D., Nancy Shea, J.D., MPA, Patrick Gleason, M.A., Charles D. Hamad, Ph.D.

Originally funded through a grant from FEMA through the MA Executive Office of Public Safety and Security. This document was prepared under a grant from FEMA's Grant Programs Directorate, U.S. Department of Homeland Security. Points of view expressed in this document are those of the author and do not necessarily represent the official position or policies of FEMA's Grant Programs Directorate or the U.S. Department of Homeland Security.



Table of Contents

	Acknowledgements	3
	About the Workbook	3
1. V	Where Are We Now? Local Needs Assessment and Gap Analysis	5
A.	Local Demographics and Needs Assessment	5
B.	Local Emergency Planning Process for People with Disabilities	9
C.	Public Emergency Preparedness Education	13
D.	Emergency Communication.	15
E.	Transportation and Evacuation	17
	A. Evacuation/Transportation Planning	17
	B. Emergency Transportation	18
F.	Mass Care Sheltering	22
	A. Shelter Set Up	22
	B. Shelter Operations	26
G.	Hazardous Material Decontamination	31
H.	Emergency Dispensing Sites	32
I.	Recovery	34
	A. Transition Back to the Community	34
	B. Shelter Demobilization Process	35
2. V	Where Do We Want to Be? Setting Priorities	37
3. I	How Do We Get There? Closing the Gap	41
	Acronyms used in this document	43
	Resources	44

Acknowledgements

The E.K. Shriver Center, University of Massachusetts Medical School developed this Workbook as part of the Active Planning Project. Through a series of meetings and revisions, input was added from members of a volunteer Review Committee representing Lexington, MA. The Review Committee consisted of Chief of Police Mark Corr, Fire Chief Keith Hoyle, Director of Human Services Charlotte Rogers, and 3 community members representing individuals with disability in the Town of Lexington: Commission on Disability Chair, Victoria Buckley, Commission on Disability member Jennifer Williams, and community representative Julie Miller. This Workbook draws on their insight and expertise as town officials, first responders, Commission on Disability members and disability community members. We are extremely grateful for their excellent and diligent work; without them this Workbook would not have been possible. We are also grateful to Lexington Assistant Town Manager, Linda Vine, for her support of this project.

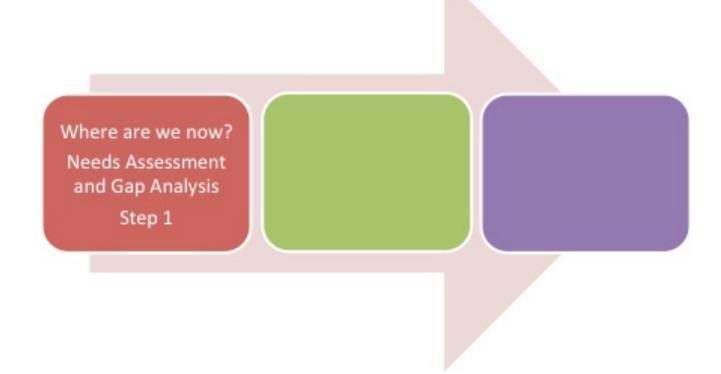
In addition, we would like to thank David Stowe, MSEM, Consultant to the E.K. Shriver Center, for his expert input and advice in the creation of this document.

About the Workbook

This Workbook provides tools for local MA communities to use in inclusive and collaborative emergency planning, management and response for people with disabilities. The Workbook contains a three-part tool for localities to use to assess and remediate gaps in local emergency plans relating to children and adults with disabilities.

- ✓ Part 1, "Where Are We Now? Needs Assessment and Gap Analysis" is a checklist for use by the local Commission on Disability, other members of the disability community, emergency response, management and public health personnel to review the local emergency plan in detail and note gaps in addressing the emergency needs of people with disabilities.
- ✓ Part 2, "Where Do We Want to Be? Setting Priorities" is a collaborative tool to help determine which gaps to address in the local emergency plan.
- ✓ Part 3, "How Do We Get There? Closing the Gaps" is a collaborative tool to help develop a plan for closing identified gaps.





1. Where Are We Now? Local Needs Assessment and Gap Analysis

Read each item.

Make a ⊠ in the box based on the questions or statements. Write in other answers as needed. Unchecked boxes indicate potential gaps in your local emergency plan.

A. Local Demographics and Needs Assessment

In order to plan for your local disability community you need to know something about the people living in your community. This section asks questions about local demographics and the functional and access needs of local citizens with disabilities.

Our community collects information about the emergency needs of our citizens with disabilities Our community collects information about the emergency needs of our citizens with disabilities via a voluntary paper or computer database (sometimes called a "registry"): The local emergency plan includes aggregate information from the database
☐ There are multiple ways and places to register for the database
□ Public library
☐ Senior center
☐ Town hall/city hall/county seat
☐ Public schools
☐ Police and fire departments
☐ Housing authority
☐ Registration via fax
☐ Registration online or via email
☐ Registration via printed form
There is a process to maintain database confidentiality



net	r community collects information about the emergency needs of our citizens with disabilities via outreach to and working with local disability or advocacy organizations and public agencies that serve people with disabilities (e.g. ability Commission)
Ou	r community makes outreach to the following local disability or advocacy organizations and public agencies:
	Group homes
	Nursing homes
	Long-term care facilities
	Assisted living units
	Public schools
	Private schools
	Residential schools
	Pre-schools, day care centers, early intervention programs
	Hospices
	Hospitals
	Medical offices
	Disability Commission
	Senior Services
	Human Services
	Library
	Other
Ш	Outreach is made: □ In writing
	☐ In writing☐ Via website
	☐ In person
	☐ Via another method
	— YIG GIOGIOG



	Our local plan includes information about the emergency needs of our citizens with disabilities from the American Community Survey (U.S. Census)
	Our local plan identifies the community's C-MIST functional and access needs, gleaned from the database, outreach/networking or the American Community Survey (U.S. Census):
	Our local plan includes aggregate information about citizens with C-MIST communication needs (needs related to receiving, interpreting, sharing or responding to information)
	Our local plan includes aggregate information about citizens with C-MIST medical needs (needs related to medication, medical treatment and/or assistance with daily living activities like eating, bathing, toileting, dressing, oxygen)
	Our local plan includes aggregate information about citizens with C-MIST needs for support to maintain independence (needs related to equipment or technology or service animals to maintain independence)
	 Our local plan includes aggregate information about citizens with C-MIST supervision needs (need for supervision to stay safe and calm) Our local plan includes aggregate information about citizens with C-MIST transportation needs (no independent means of transportation)
Fo	r more information about the C-MIST Framework functional and access needs see p. 41 in the Resource Section)
	low is a summary of the functional and access need information from our local plan: ank space below to fill in your information]



A person/agency has been designated to store the emergency information our community gathers about people with disabilities: That person or agency is:
☐ A person/agency has been designated to update the information we gather:
☐ The information is updated every months
After completing this section of the Workbook, count the number of checked and unchecked boxes.
There are checked boxes andunchecked boxes in this section.
*Use this space for notes and ideas regarding planning for the whole community:

B. Local Emergency Planning Process for People with Disabilities

☐ P6	eople with disabilities, their care providers, and families are included in our local emergency planning process.
□М	embers from the following groups are included in our local emergency planning team:
	Commission on Disability Special Education Parent Advisory Council (PAC) Local Center for Independent Living Board of Health Local disability provider agencies Other disability community members
	cal emergency planning meetings are accessible Venues are accessible Reasonable accommodations are provided □ Preferential seating □ Frequent breaks □ Interpreting services □ Materials in accessible formats □ Note taker support □ Childcare stipend □ Transportation stipend
□ O	ur community publicizes the availability of reasonable accommodations for local emergency planning meetings
□ Th	ere is a local disability advisory committee and/or liaison to the emergency planning team
	eople with disabilities have reviewed out local emergency plan for gaps and provided feedback. A written plan exists close the gaps.



Our local emergency plan is shared with the public on an accessible website
Our local emergency plan is shared with the public in other forms such as: Newspaper insert Public forums Public library Department of Human Services Department of Public Works Housing Authority Senior Housing Mailed or delivered to homes Local cable TV station(s)
We provide a point of contact for the public to ask questions about our local emergency plan
Our local emergency plan is up to date and a person is designated to keep the plan current.
People with disabilities are included in the design of trainings, exercises and drills.
The needs of people with disabilities are included in the implementation of trainings, exercises and drills as instructors participants, and subject matter experts.
Training and drill scenarios include people with different disabilities.
Our community has a list of private and public organizations with which there are Memoranda of Understanding (MOU) discontact information for those organizations: [Fill in the grid]



Organization	Available Emergency Resources	Contact Information
Click here to enter text.	Click here to enter text.	Click here to enter text.
Click here to enter text.	Click here to enter text.	Click here to enter text.
Click here to enter text.	Click here to enter text.	Click here to enter text.
Click here to enter text.	Click here to enter text.	Click here to enter text.
Click here to enter text.	Click here to enter text.	Click here to enter text.
Click here to enter text.	Click here to enter text.	Click here to enter text.
☐ Revised o ☐ Revised o	Ited issues are addressed in post-emergency debried remaining needs are identified remaining needs and mou needs and resources are identified emergency plan is revised based on results of the above the second second results of the above the second	identified
Responder Hou	sehold Preparedness	



☐ Local responders have received training, as needed, about the importance of responder household emergency

☐ Local responders have received support, as needed, to develop their own household emergency plan

plans

After completing this section of the Workbook, count the number of checked and unchecked boxes	
There are checked boxes andunchecked boxes in this section.	
*Use this space for notes and ideas regarding planning for the whole community:	



C. Public Emergency Preparedness Education

\boxtimes	Our community shares information with the public about the importance of personal emergency preparedness.
	Public education informational preparedness materials contain specific information geared to people with disabilities.
	Public education information is available in multiple, accessible formats including: Braille Large print Audio recording Video Languages other than English
	Public education information is distributed in many ways: Newspaper Radio Accessible websites Public Library Handouts/Leaflets Local cable TV station(s) Local disability organization newsletter Local Council on Aging Local human services department Local housing authority
	□ Other:

	Our community provides information about sheltering at home to the public, with specific information geared to people with disabilities.
	Our community's emergency plan includes assistance to those unable to shelter at home.
	Our community's emergency plan includes providing basic sheltering supplies to those who need them.
	Our community has a method to evaluate whether emergency public education information has been received and understood by people with disabilities. Assessment of % of messages received Assessment of how effective each method was
Af 1	ter completing this section of the Workbook, count the number of checked and unchecked boxes.
Γh	ere are checked boxes andunchecked boxes in this section.
·U	se this space for notes and ideas regarding planning for the whole community:

D. Emergency Communication

Our community has a method for people with disabilities to communicate their emergency needs to responders <i>during</i> an emergency:
\square 9-1-1 with TTY and relay services, and back up
☐ Access to ASL interpreters
\square Short written messages pertaining to emergencies prepared in advance; paper, pen available
\square Visual symbols and icons for procedures/needs
☐ Communication boards/displays/books
☐ Our community has an accessible way to deliver <i>warnings and alerts</i> :
☐ Reverse 9-1-1 with TTY
☐ Radio Emergency Alert System
☐ Local cable TV, with captioning
□Bullhorn
□ Door to door □ Siran with flooking lights
□Siren with flashing lights □Texting
□ Social media (Facebook, Twitter, etc.)
□ Accessible website
□Other:
 ☐ Our community tests our emergency communications systems at least yearly. The tests include an assessment of whether the emergency communications have been received and understood by recipients. ☐ Assessment of % of communications received ☐ Assessment of effectiveness for each communication method
After completing this section of the Workbook, count the number of checked and unchecked boxes.
There are checked boxes andunchecked boxes in this section.



*Use this space for notes and ideas regarding planning for the whole community:



E. Transportation and Evacuation

A. Evacuation/Transportation Planning Our community's emergency plan identifies and analyzes likely events that would trigger mandatory and nonmandatory evacuations. ☐ A decision tree exists for deciding when to issue a mandatory evacuation order. Our community's emergency plan includes an analysis of geographically vulnerable areas. Our community's emergency plan includes a description of the likely evacuation needs of people with disabilities. Our community's emergency plan includes a statement to the effect that community policy includes evacuating families together, evacuating caregivers together with those they provide care for, and evacuating people with disabilities together with vital equipment/assistive technology and service animals. Our community's emergency plan specifies how evacuation and transportation alerts and instructions will be communicated to members of the public, including people with disabilities. Our community's emergency managers have coordinated with local entities that are *required* to have evacuation plans (e.g. nursing homes, schools, etc.) and our community's emergency plan contains the following information for each entity required to have such a plan: ☐ Number of likely evacuees Nature of likely evacuation needs ☐ Key contact information, including person responsible for updating entity's plan ☐ How entity's plans fit within the overall local plan ☐ Family/caregiver notification and reunion plans Local emergency managers have reached out to workplaces and public venues that are *not required* to have



evacuation plans and encouraged those entities to share evacuation plans with our community.

 ☐ High-rise buildings have been identified and have evacuation plans developed. The following people have particip in developing the plan and have received information about the plan: ☐ Residents with disabilities ☐ Office staff with disabilities ☐ Building owners/management ☐ Local responders 	ated
☐ Our community's emergency plan provides an assessment of transportation needs for re-entry into the community after an event.	′
\Box Our community's emergency plan provides for the potential massive influx of evacuees with disabilities from anoth community.	ıer
B. Emergency Transportation	
Our community's emergency plan identifies accessible transportation resources, owned by the community or by o entities, such as private companies, local non-profit organizations, etc. that can be accessed by the during emergencies include: Mass public transportation Public or private school buses Other vehicles owned by the community Local school buses/van equipped with lifts Special education collaborative van; other special education transportation Community EMS services Vans from houses of worship Para-transit services Local assisted living facility Local agency on aging Taxi companies Airport shuttles	ther



□Vocational rehabilitation programs
Adult day habilitation and day health programs
☐ Medicaid transportation programs
□Other:
Among the accessible transportation resources, our community's emergency plan includes transportation resources with wheelchair lifts and vehicles appropriate for transporting a person using oxygen.
Memoranda of Understanding (MOUs), or other written agreements are in place regarding transportation resources and are appended to our community's emergency plan.
Memoranda of Understanding (MOUs) or other written agreements are in place regarding fuel supplies for transport vehicles.
Our community's policies related to evacuating families together, caregivers together with those for whom they provid care, people with disabilities together with vital assistive technology, equipment and service animals are memorialized in Memoranda of Understanding (MOU), contracts and other agreements with emergency transportation resources. □ ID tags have been created for medication, equipment, technology and service animals
Our community's emergency plan includes an estimate of how quickly transportation assets can respond in an emergency
☐ Accessible transportation vehicles can respond as quickly as those for the general population.
Our community's emergency plan includes the following information for each transportation resource: □ Contact information □ Capacity
☐ Amount of time it will take to arrive ready for service at a designated location
\Box Whether the resource has a commitment with other communities or organizations (and how to avoid lack of availability due to double booking)
Each transportation resource has the following information:



☐ Evacuation route maps
☐ Locations for fuel, including back up supplies
☐ Dispatch contact information
☐ Driver name and contact information (shared with the community when needed)
Each vehicle to be used for emergency evacuation has:
\square 2 way radios to communicate with dispatchers and the local emergency manager
□Flashlights
□Spare tires
☐Shovel; basic tools; heavy-duty gloves
☐GPS device
☐ Directions to pick up locations, shelters and evacuation sites
☐A way to record mileage and trip times
☐A way to record passenger names/counts
Each driver to be used for emergency evacuation is:
□ Equipped with a cell phone
☐ Has proper operating credentials
□ Criminal Offender Record Information (CORI) checked, if necessary
☐ Has disaster ID providing access to restricted areas, if necessary
☐ Has been trained regarding the emergency needs of people with disabilities, including requirement to transport service animals
☐ Has practiced driving to shelter locations and on evacuation routes
☐Knows how to obtain fuel, including back-up fuel reserves
☐ Back up drivers have been trained and credentialed with a system in place to activate them
Legal and contractual issues regarding transportation have been addressed, including: □Liability issues
☐Emergency circumstances when fares may be waived



□Driver-related union issues	
☐Whether drivers are permitted to transport their families	
☐Contract transportation resource opt out provisions have been noted and alternatives are in place	
☐Transportation resource reimbursement process and amounts have been established	
\square Laws or regulations limiting where transportation vehicles may go have been identified	
Our community's emergency plan includes provision of food, water, medical care, and safe shelter for those waiting tevacuate.	to
There is a plan for maintaining security on vehicles, at staging areas, pick-up points, etc. during evacuations.	
fter completing this section of the Workbook, count the number of checked and unchecked boxes.	
here are checked boxes andunchecked boxes in this section.	
Ise this space for notes and ideas regarding planning for the whole community:	



F. Mass Care Sheltering

A. Shelter Set Up

1. Shelter Capacity/Site Selection

Our community's shelter capacity assessment takes into account space issues relating to people with disabilities. For example, some people may have caregivers, service animals, mobility and other equipment, or may need accessible cots. The additional space needs should be included in the shelter space calculation.
Our community's emergency plan includes a process to evaluate potential shelter sites for physical accessibility and to address inaccessibility with remediation or by switching sites
Shelter site evaluation includes a review of:
□Parking areas
□ Accessible restrooms and showers (roll in showers/ Hoyer lifts available)
☐Sidewalk and exterior walkways
□Public telephones with TTY capacity
☐Building entrances
□ Drinking fountains
□Hallways and corridors; walkways
□TVs (closed captioning)
□ Eating areas
□ Check in areas/registration areas (accessible counter heights)
☐ Health and medical service areas
☐ Sleeping areas (accessible cots)
□Signage (universal language)
□Back- up power
□Passenger drop off areas
□Refrigerator/other equipment with a good supply of ice
☐ Secure storage for medication with restricted access



□Other:	
2. Shelter Layout Plan	
Our community's shelter layout plan takes into account the likely needs of people with disabilities (i.e. accessible cots placed near accessible restrooms; accessible cots placed adjacent to a wall when needed; privacy issues and need for quiet spaces).	
3. Shelter Supplies	
\Box Our community's emergency plan identifies shelter supply sources (for supplies likely to be needed by people with disabilities) that can be borrowed, bartered or purchased and accessed quickly.	
\Box Written agreements (such as Memoranda of Understanding or regional agreements) with supply sources have been developed and the list is attached to the local plan.	
☐ A system is in place for tracking use and security of shelter supplies.	
 □ Our shelter supply plan takes into account the kinds of supplies which might be needed for people with disabilities, including: □ Durable medical equipment (e.g. wheelchairs) □ Consumable medical supplies (e.g. diapers, wound dressings) □ Communication devices and other assistive technology (e.g. sound amplification devices; accessible computers) □ Batteries; hearing aid batteries □ Oxygen □ Refrigeration for medication □ Food for those with special dietary needs □ Power strips 	
4. Shelter Intake	
☐ Accommodations are provided for the shelter intake process and paperwork, such as:	



	□ Large print forms
	☐ Braille forms
	☐ Accessible computer with screen reader software and other accessible features
	☐Readers to read forms aloud (consider personal privacy)
	☐ Assistance completing forms by hand or computer
	☐American Sign Language and foreign language interpreters
	☐ Seating and table space (including accessible table space) is provided to complete intake forms; quiet space available if needed
	□Plan to provide other accommodations as needed
_	
	The shelter intake process provides a functional and access needs (C-MIST) assessment including assessment of individual needs related to:
	□Communication (needs related to receiving, interpreting, sharing or responding to information)
	☐ Medical needs (needs related to medication, medical treatment and/or assistance with daily living activities like eating, bathing, toileting, dressing)
	□ Need to maintain independence (needs related to equipment, technology or service animals to maintain independence)
	□Supervision (need for supervision to stay safe and calm)
	☐Transportation (for those who have no independent means of transportation)
Fc	or more information about C-MIST framework functional and access needs see Resources, below)
	A system exists to provide mental health assessment (including assessment for trauma or behavioral health issues) by trained mental health professionals who have experience and training working with children and adults with disabilities.
	A system exists to use trained personnel to identify individuals who may be better served in a medical shelter. (Note that it is the policy of FEMA and the Commonwealth of MA that people with disabilities are to be served for the most part in a mass care shelter and that medical shelters are to be used solely for people with medical needs which can't be addressed in an accessible mass care shelter, with reasonable accommodations.)



5.	Shelter Staffing (related to people with disabilities)
	Shelter staff include a disabilities (access and functional needs) service coordinator or team.
	All shelter professionals and volunteer staff receive training about addressing the needs of people with disabilities.
	A credentialing process exists for shelter staff.
	A plan exists for handling shelter staff shortages.
	A mechanism exists to handle complaints.
	Staff are provided with ID tags.
6.	Supervision, Assistance and Tracking
	A plan exists to supervise and track unaccompanied minors.
	A plan exists to assist people with disabilities who need supervision or caregiver support and are separated from family and care providers (see more below, Section 7).
7.	Daily Living Activities
	A plan exists for providing Personal Assistance Services to those who need it.
	A plan exists for making allowances at blockades, shelters and other impacted areas for access to people providing Personal Assistance Services (e.g. home health aides, visiting nurses, personal care attendants, interpreters, anima care workers and similar supports) so they can reach people they work with.



A plan exists to keep people with disabilities together with their durable medical equipment, consumable medical supplies, assistive technology, caregivers and service animals.
\square ID tags are available for durable medical equipment, consumable medical supplies, assistive technology
☐ Orientation and way-finding assistance is available for those who need it.
B. Shelter Operations
1. Communication
 □ A plan exists to provide multiple communication modalities in the shelter, including: □ Sign language interpretation and/or CART interpretation □ Interpretation/translation into other languages used in the community □ Message bulletin boards □ Note takers □ TV with captioning and screen magnification systems □ Signage that is clear, simple, at eye level, has large print and pictures
 □ A plan exists to develop relevant message content: □ Messages include information for people with disabilities and address access and functional needs. □ Messages provide specific instructions and information in short, clear sentences. □ Messages use "people first" language. □ Text of key messages developed in advance □ Key messages are pre-recorded
2. Food Services
☐ A plan exists for accommodating special diets (e.g. gluten free, nut free, low sugar; pureed or thickened foods) if needed.



☐ A plan exists to provide tube feeding supplies and nutrition products, if needed.
☐ A process exists for shelter residents to share information about food allergies and dietary needs and staff are trained in swallowing/choking issues are available for support if needed.
3. Quiet Areas
☐ A plan exists to set up quiet areas in every shelter (which may be needed for people to attend to private hygiene or other needs and those who need to decrease sensory stimulation to stay calm and feel comfortable).
4. Service Animals
\square Shelter policy permits service animals in all parts of the shelter where their owners may go.
☐ Shelter staff understands that service animals aren't pets and shouldn't be treated as such.
 Shelter staff understands that by law they may ask only 2 questions about service animals: 1. Is the service animal required because of a disability? 2. What work or task has the service animal been trained to perform?
☐ Food and water is available for service animals.
☐ Veterinarians have been identified and will be available on-call for service animal needs.
5. Power
☐ An auxiliary power source has been identified and will be available for keeping assistive technology and equipment charged, medications and medical supplies refrigerated.
☐ The auxiliary power source is stored appropriately.



☐ The auxiliary power sources have sufficient capacity.
☐ The auxiliary power source has been maintained and tested.
6. Shelter Maintenance
☐ Biohazard disposal services have been arranged.
☐ Maintenance for accessible equipment has been arranged.
☐ A shelter fuel plan exists, memorialized with a Memoranda of Understanding (MOU) with a fuel company.
7. Medical and Dental Services (first aid station, medical care stations, etc.)
☐ A patient tracking system exists.
☐ A personnel credentialing process exists.
☐ Medical and dental providers have been identified who have agreed to provide care to people with disabilities.
☐ A plan exists to document medical care received at the shelter.
8. Medication
☐ A medication provision plan exists.
☐ A medication storage plan exists and there is a medication storage area (e.g. for medications needing refrigeration or for shelter residents who can't self-medicate).



	There is a protocol in place for maintaining security and access to medication (consultation with the Public Health Department advised)
	A medication disposal plan and disposal receptacle are in place.
	Oxygen exists.
	Diapers (all sizes, for children and adults) are available.
9.	Filling Prescriptions
	A local pharmacy capable of filing prescriptions during emergencies has been identified.
	Memoranda of Understanding (MOUs) are in place with national and/or distant pharmacies.
	Shelter staff understands the Emergency Prescription Program (EPAP) process and how to activate it with the state; related paperwork is available at the shelter.
10	. Mental Health Services
	Mental health providers with training and experience related to children and adults with disabilities have been identified who have agreed to provide emergency mental health services to people with disabilities.
	\square Our community's emergency plan includes their contact (and secondary contact) information and availability; information is updated yearly
11	. Security
	A plan exists to provide 24-7 security coverage at the shelter (consider that in an emergency traditional public safety personnel will likely be unavailable for security).



 Memoranda of Understanding (MOUs) or written contracts exist and specify security responsibilities and a written declaration of authority for level of enforcement.
12. Privacy
□ Shelter staff have been trained on the Health Information Portability and Accountability Act Privacy Rule (HIPPA) and there are procedures in place to protect private health and other information.
After completing this section of the Workbook, count the number of checked and unchecked boxes.
There are checked boxes andunchecked boxes in this section.
*Use this space for notes and ideas regarding planning for the whole community:

G. Hazardous Material Decontamination

☐ Our community's emergency plan includes the name of an accessible site(s) for decontamination.
 □ The decontamination process has been reviewed for access and functional need (C-MIST) issues: □ Communication (needs related to receiving, interpreting, sharing or responding to information) □ Medical needs (needs related to medication, medical treatment and/or assistance with daily living activities like eating, bathing, toileting, dressing) □ Need to maintain independence (needs related to equipment or technology or service animals to maintain independence) □ Supervision (need for supervision to stay safe and calm before, during, after decontamination process) □ Transportation (no independent means of transportation to the decontamination site)
☐ A plan exists to make the following reasonable accommodations available (e.g. privacy to undress/dress for shower; picture instructions).
☐ A plan exists for decontaminating or providing substitutes for contaminated durable medical equipment, assistive technology and consumable medical supplies.
\square ID tags for belongings and equipment have been created and are ready for use.
☐ A plan and process exists for decontaminating service animals.
☐ The decontamination plan has been tested and practiced, including tests and practices with people with disabilities.
After completing this section of the Workbook, count the number of checked and unchecked boxes.
There are checked boxes andunchecked boxes in this section.
*Use this space for notes and ideas regarding planning for the whole community:



H. Emergency Dispensing Sites

☐ Plans exist to set up an emergency dispensing site (EDS) in the event it becomes necessary
The EDS building has:
☐Accessible parking and passenger drop-off areas
☐Accessible entryways and pathways
☐Accessible restrooms
☐Check-in areas with accessible chairs and tables
☐There are comfortable places to sit and wait
\Box Quiet space is available for those who need decreased sensory stimulation before, during or after receiving prophylaxis
☐ Accommodations are provided for the shelter intake process and paperwork, such as:
□Large print forms
☐Braille forms
\square Accessible computer with screen reader software and other accessible features
☐Readers to read forms aloud (consider personal privacy)
☐Assistance completing forms by hand or computer
\square American Sign Language and foreign language interpreters
☐Signage/ instructions to assist with paperwork
☐ Intake process includes questions re:
□Ability to wait in long lines
\square Ability to take medication in the form of a pill /liquid/injection (accommodations)
☐C-MIST functional and access needs
☐ Communication
□Medical
☐ Maintenance of independence



□Supervisio	n
□Transporta	ation
□ Δ evetem eviets	to provide a mental health assessment
	for quiet spaces to be set up
☐ Staff has been	trained on the Health Information Portability and Accountability Privacy Rule (HIPPA), and there are to protect private health and other information.
After completing	this section of the Workbook, count the number of checked and unchecked boxes.
There are	checked boxes andunchecked boxes in this section.
*Use this space	for notes and ideas regarding planning for the whole community:

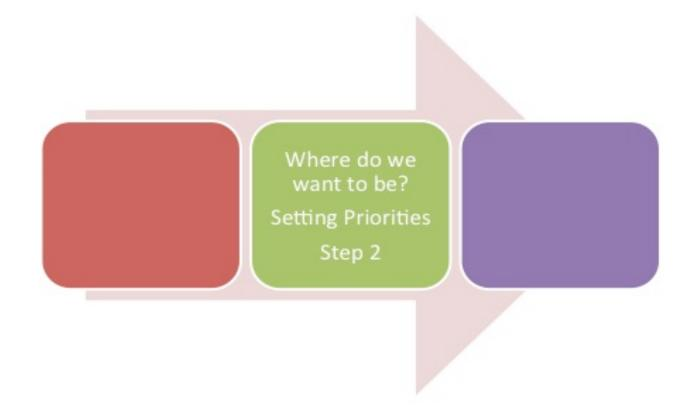
I. Recovery

☐ People with disabilities participate in writing after-action reports.	
☐ After-action reports include an assessment of emergency services provided to people with disabilities.	
□ People with disabilities affected by the emergency are surveyed or interviewed regarding the services they received. Data from the interviews and surveys is used to develop after-action reports.	
☐ A priority facility restoration list has been developed (FEMA recommends this order: hospitals, dialysis facilities, schools and day care centers) and the list includes facilities that serve people with disabilities.	
☐ Post-event disaster mental health services have been identified and are available (see Resources p.40).	
\square Post-event translation/interpretation services are available for the disaster benefit application process, medical care and other services needed as a result of the event.	
☐ A family reunification process has been developed.	
A. Transition Back to the Community	
☐ The pre-conditions necessary for returning children and adults back to the community have been identified.	
Our community's emergency plan acknowledges that people with disabilities may take longer before being ready to return to their home after an emergency and makes provision for extended services and support with the transition.	
☐ A plan exists to debrief children and adults, including discussing issues relevant to people with disabilities, prior to returning to the community.	
☐ The debrief plan has been reviewed by mental health professionals and disability provider agencies.	
☐ A plan exists to provide accessible transportation back home or to a new home with adequate follow-up to ensure sa return.	fe



☐ A plan exists to reunify children and adults with disabilities (under the care of a guardian) with parents/guardians.
B. Shelter Demobilization Process
☐ A shelter demobilization process exists.
☐ Our community's emergency plan provides for assistance with long term temporary and/or permanent accessible housing.
☐ A written inventory of local accessible hotel and motel rooms has been developed and is attached to our community's emergency plan:
☐ The inventory is updated every by ☐ There are MOUs in place regarding this housing.
☐ Our community's emergency plan lists resources/referral for:
\square Replacing lost durable medical equipment, assistive technology and communication devices
☐Resumption or procurement of consumable medical supplies
Resumption of Personal Assistance Services and reunification of support networks
\square Resumption of disability-related services and plans for resumption of community disability-related services
☐ Our community's emergency plan provides for emergency financial assistance, including guidelines as to the amount available and the criteria required to receive assistance.
After completing this section of the Workbook, count the number of checked and unchecked boxes.
There are checked boxes andunchecked boxes in this section.
*Use this space for notes and ideas regarding planning for the whole community:





2. Where Do We Want to Be? Setting Priorities

This tool will help your community determine what priorities to address related to gaps in your emergency plan.

1. Review part 1 of this Workbook and count the number of checked and unchecked lines and record the information below:

Count the checked and unchecked boxes in Section 1 above and tally them below.

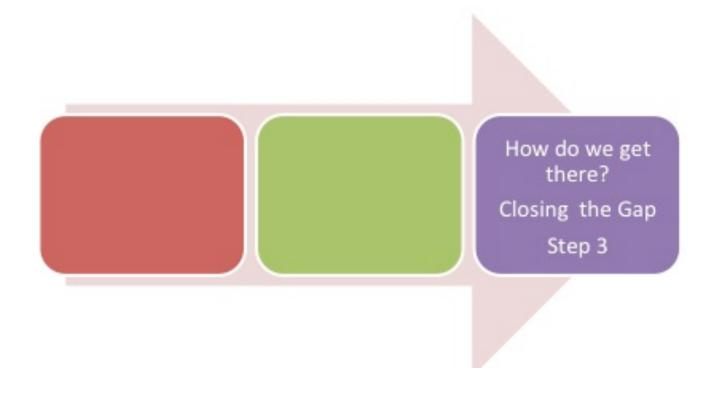
A. Identifying Local Needscheckedunchecked boxes
B. Local Emergency Planning Processcheckedunchecked boxes
C. Public Emergency Preparedness Educationcheckedunchecked boxes
D. Emergency Communicationcheckedunchecked boxes
E. Transportation and Evacuationcheckedunchecked boxes
F. Mass Care Shelteringcheckedunchecked boxes
G. Hazardous Material Decontaminationcheckedunchecked boxes



H. Recoverycheckedunchecked boxes
2. Review the unchecked boxes, which will show your community's gaps in its emergency plan. Note the sections with the most and fewest unchecked boxes.
3. Choose 5 areas with unchecked lines (gaps) where you think you can provide a relatively quick and inexpensive gap
closing solution and write them down below:
1. Click here to enter text.
2. Click here to enter text.
3. Click here to enter text.
4. Click here to enter text.
5. Click here to enter text.
4. Review the sections of the Workbook with the most unchecked boxes. These will be the areas with the greatest gaps.
Write down those sections below.
1. Click here to enter text.
2. Click here to enter text.
3. Click here to enter text.
5. Review the two boxes above and determine your community's top gap closing priorities for the coming year:
1. Click here to enter text.
2. Click here to enter text.
38 V33 DRAFT OF 12 29 15



- **3.** Click here to enter text.
- **4.** Click here to enter text.
- **5.** Click here to enter text.



3. How Do We Get There? Closing the Gap

This is the action plan for addressing the gaps identified in Section 2 above. Give each priority a title, briefly describe the gap, and then describe your strategy for closing the gaps.

Our community's plan to close the gaps in emergency planning for people with disabilities/access and functional needs:

Priority	Brief description of the gap	Proposed strategy to close the gap	Responsible	Start/end
#			person &	dates
			contact info	
1.	Click here to enter text.	Click here to enter text.	Click here to	Enter a start
			enter text.	date.
				Enter an end
				date.
2.	Click here to enter text.	Click here to enter text.	Click here to	Enter a start
			enter text.	date.
				Enter an end
				date.
		Ol: 1.1	C1' 1 1	
3.	Click here to enter text.	Click here to enter text.	Click here to	Enter a start
			enter text.	date.



				Enter an end date.
4.	Click here to enter text.	Click here to enter text.	Click here to enter text.	Enter a start date. Enter an end date.
5.	Click here to enter text.	Click here to enter text.	Click here to enter text.	Enter a start date. Enter an end date.



Acronyms used in this document

ADA – Americans with Disabilities Act

ADL -Assisted Daily Living

ASL - American Sign Language

AT – Assistive Technology

CART - Communication Access Real time Translation

C-MIST - Communication, Medical, Independence, Supervision, Transportation

CMS - Consumable Medical Supplies

CORI – Criminal Offender Record Information

DME - Durable Medical Equipment

EAS - Emergency Alert System

EMS - Emergency Medical Service

EPAP – Emergency Prescription Assistance Program

FAST – Functional and Access Needs Assessment Team

FEMA – Federal Emergency Management Agency

ICF/MR - Intermediate Care Facilities for the Mentally Retarded

MOU - Memorandum of Understanding

PAC - Parent Advisory Council

PAFN - People with Access and Functional Needs

PAS - Personal Assistance Services

PCA - Personal Care Assistant

PSAP - Public Safety Answering Points

PSP - Public Safety Personnel

TTY - Teletypewriter/Text Telephone



Resources

This section lists additional useful resources:

1:1 Interactions with People with Disabilities

Identity first language

People First Language

Tips for First Responders

Mobile Tips for First Responders

Accessible Meetings

Accessible meetings and events - planning toolkit

ADA Emergency Management Guides and Investigations

ADA Best Practices Toolkit Chapter 7

ADA Guide for Local Governments Making Community Emergency Preparedness and Response Programs Accessible to People with Disabilities

ADA National Assistance Centers [provide technical assistance]

Project Civic Access

Communication

American Sign Language video dictionary

CART Provider Directory

Check a document's readability in Microsoft Word

Emergency Picture Communication Aids

FCC Disability Rights Office

Show Me Communication Tool

Video Relay Services Guide

Evacuation

FEMA Orientation Manual on the Evacuation of People with Disabilities

Family Reunification



Red Cross Safe and Well Website

FEMA National Emergency Registry and Locator System

HIPAA Privacy Rule and Personal Health Information (PHI)

Disclosure for Emergency Preparedness - Decision Tool

Medical Supplies/Prescriptions

Consumable Medical Supplies List

Durable Medical Equipment List

Emergency Assistance Prescription Program (EAPP)

Memoranda of Understanding

Memorandum of Understanding - Writing Guide

Mental Health Resources

CDC Mental Health Resources for Traumas and Disasters

Resources for Responding to Hurricane Related Events [a number of resources related to children]

National Organization on Disability Guide for emergency managers, planners and responders

SAMSHA Disaster Preparedness, Response and Recovery

Shelters

ADA Checklist for Emergency Shelters

Cot to Cot Assessment Overview

Cot to Cot Assessment

FEMA Guidance on Planning for Functional Needs in General Population Shelters

Transportation

CA Office of Emergency Services Evacuation and Transportation



For additional information about this Workbook contact:

Sue Wolf-Fordham, J.D. or Nancy Shea, J.D., MPA E.K. Shriver Center University of MA Medical School 55 Lake Avenue North S3-301 Worcester, MA 01655-0002 susan.wolf-fordham@umassmed.edu nancy.shea@umassmed.edu

